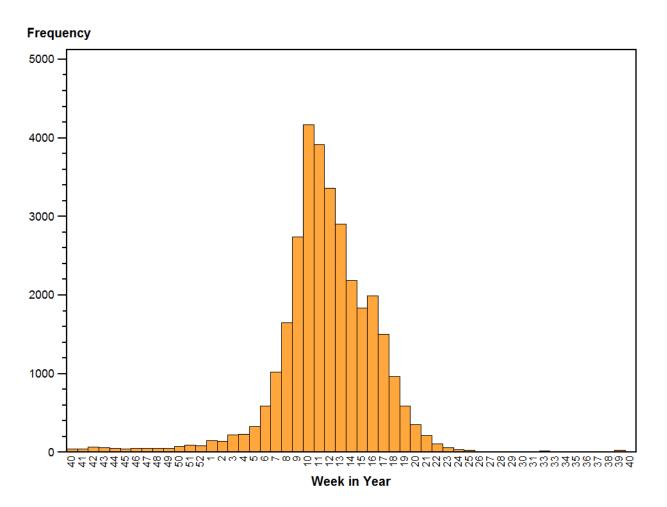
SEASON-TO-DATE INFLUENZA CASE COUNTS BY COUNTY AND INFLUENZA TYPE

	Influe	enza Typ	be	
	Α	В	U	TOTAL
County				
	60	65	8	133
ADAMS	332	205		537
ALLEGHENY	2133	929	85	3147
ARMSTRONG	126	40	3	169
BEAVER	356	165	1	522
BEDFORD	34	11	1	46
BERKS	1045	615		1660
BLAIR	199	55		254
BRADFORD	60	9		69
BUCKS	788	565	6	1359
BUTLER	375	156	32	563
CAMBRIA	179	56	1	236
CAMERON	6	3		g
CARBON	79	52		131
CENTRE	291	255	1	547
CHESTER	645	283	6	934
CLARION	125	26		151
CLEARFIELD	199	148	2	349
CLINTON	13	11		24
COLUMBIA	110	53		163
CRAWFORD	277	50		327
CUMBERLAND	633	407		1040
DAUPHIN	518	183	3	704
DELAWARE	947	475		1422
ELK	33	16		49
ERIE	568	172		740
FAYETTE	187	79	1	267
FOREST	8	3		11
FRANKLIN	371	194		565
FULTON	55	58		113
GREENE	61	19		80
HUNTINGDON	46	56	-	102
INDIANA	332	99	1	432
JEFFERSON	85	89		174
JUNIATA	46	53		99

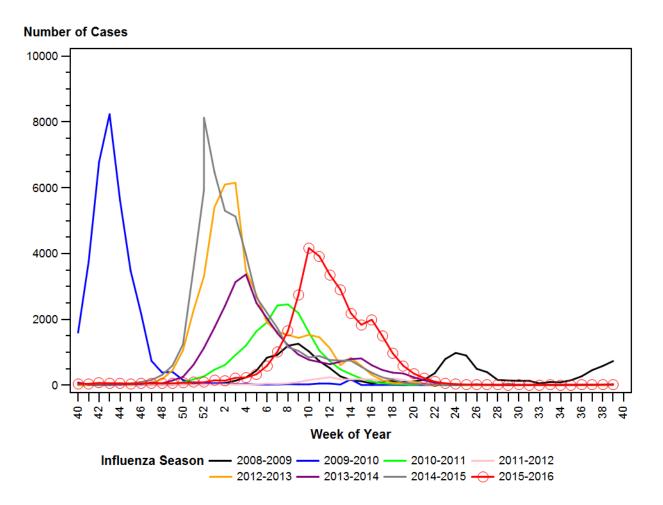
SEASON-TO-DATE INFLUENZA CASE COUNTS BY COUNTY AND INFLUENZA TYPE

	Influenza Type			
	Α	В	U	TOTAL
County				
LACKAWANNA	315	154	-	469
LANCASTER	509	230	5	744
LAWRENCE	134	25		159
LEBANON	94	100		194
LEHIGH	1102	482	19	1603
LUZERNE	772	264	1	1037
LYCOMING	95	50	2	147
MCKEAN	93	15		108
MERCER	80	31	1	112
MIFFLIN	119	178		297
MONROE	227	76	2	305
MONTGOMERY	1120	579	9	1708
MONTOUR	49	36		85
NORTHAMPTON	1266	871	27	2164
NORTHUMBERLAND	186	103	1	290
PERRY	34	22	1	57
PHILADELPHIA	1178	486		1664
PIKE	84	18	1	103
POTTER	75	17		92
SCHUYLKILL	243	159		402
SNYDER	83	40	1	124
SOMERSET	94	50	22	166
SULLIVAN	5	1		6
SUSQUEHANNA	40	10		50
TIOGA	55	10		65
UNION	108	74		182
VENANGO	41	12		53
WARREN	59	17		76
WASHINGTON	576	227	1	804
WAYNE	149	72	1	222
WESTMORELAND	333	118	32	483
WYOMING	33	8		41
YORK	545	306	1	852
All	21218	10496	278	31992

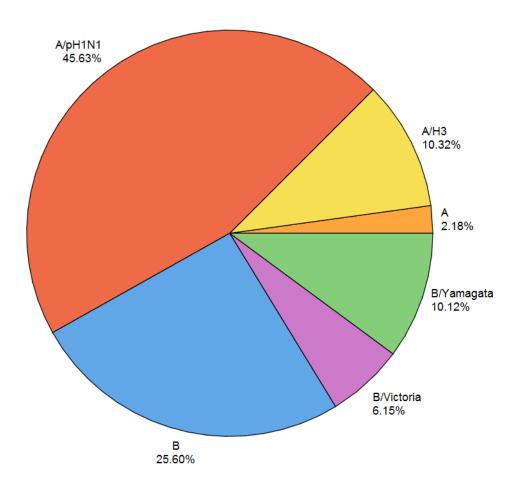
NUMBER OF PA INFLUENZA CASES (ANTIGEN, CULTURE, OR PCR POSITIVE), BY WEEK OF FIRST REPORT



COMPARISON OF PA-NEDSS INFLUENZA CASES (ALL TYPES) IN CURRENT SEASON TO THE 6 PREVIOUS SEASONS



SEASON-TO-DATE INFLUENZA SUB-TYPING RESULTS FROM STATE PUBLIC HEALTH LAB

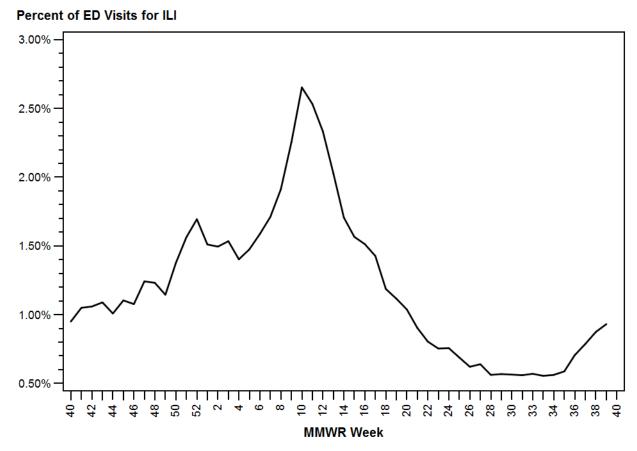


SEASON-TO-DATE INFLUENZA-ASSOCIATED DEATHS BY AGE

	Influenza-associated deaths
AGE	
25-49	7
50-64	20
65+	37
All	64

PERCENT OF EMERGENCY DEPARTMENT VISITS WITH INFLUENZA-LIKE ILLNESS (ILI*) AS REASON FOR VISIT

Statewide, By Week of Emergency Department Visit



Influenza Season — 2015-2016