2022 Annual Report | Fatal and Non-Fatal Drug Overdoses in Pennsylvania

5,146

Any Drug Overdose Deaths in 2022 4%

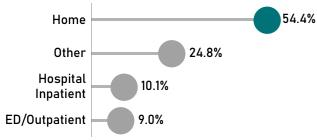
DECREASE in total overdose deaths from 2021



14 people, on average, died every day from an overdose.

Of all drug overdose deaths, 54.4% occurred at the decedent's own home.

Percent of Any Drug overdose deaths by death location



ED: Emergency Department; Locations accounting for <2% of overdose deaths were excluded.

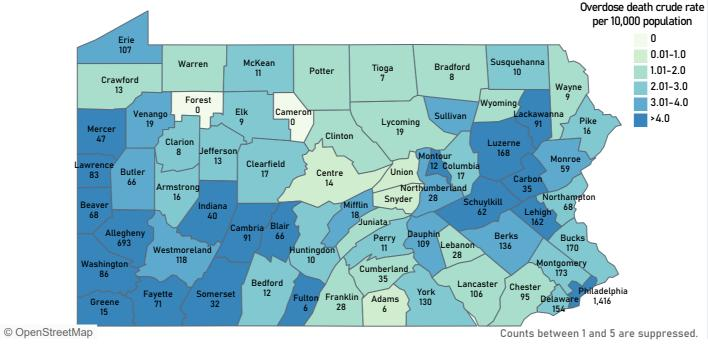
Any Drug overdose deaths include overdoses from illicit, prescription, or over-the-counter drugs, and exclude alcohol-only related overdoses. Counts do not include suicides or homicides where someone intended to harm another person by poisoning.

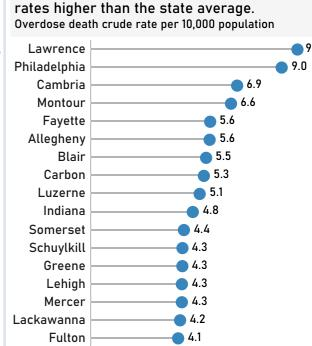
Rates were calculated using population denominators from the United States Census Bureau Population Estimates, Vintage 2022. Data is current as of September 2023.



In 2022, the state average Any Drug overdose death rate was 3.96 deaths per 10,000 population, substantial differences in the rate exist across Pennsylvania's 67 counties.


County-level counts of Any Drug overdose deaths

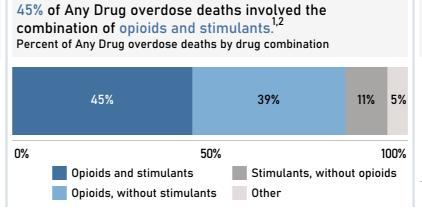


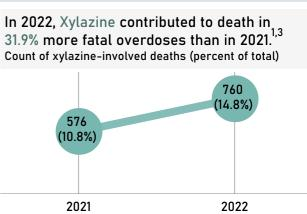


There were 19 counties with crude death









4.1

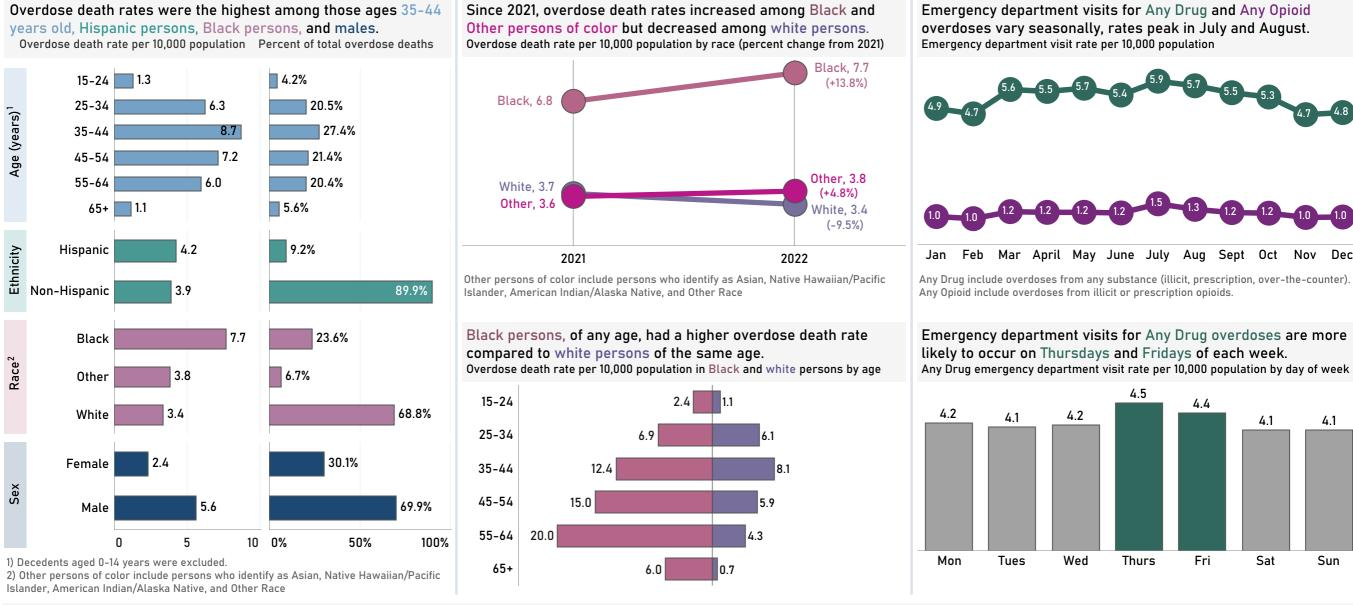
4.1

Beaver

Washington

1) Overdose deaths can involve more than one substance, 2% of overdose deaths are missing toxicology data. 2) Opioid deaths had at least one opioid as cause of death (fentanyl, heroin, prescription opioids, and any other opioid). Stimulant deaths had at least one stimulant as cause of death (cocaine, amphetamines, central nervous stimulants, and any other stimulant). 3) Not all standard toxicology testing includes xylazine, counts are likely under-reported.

2022 Annual Report | Fatal and Non-Fatal Drug Overdoses in Pennsylvania





Through grants from the Centers for Disease Control and Prevention, the Pennsylvania Department of Health (DOH) has collected both fatal and non-fatal overdose data from a variety of sources. Fatal overdose data includes death record data from the Bureau of Health Statistics and Registries at the Pennsylvania DOH, as well as toxicology and coroner/medical examiner reports through partnerships with individual county coroners/medical examiners and the Department of Drug and Alcohol Programs. Non-fatal overdose data includes syndromic surveillance data through our partnerships with emergency departments. Rates were calculated using population denominators from the United States Census Bureau Population Estimates, Vintage 2022. Data is current as of September 2023.