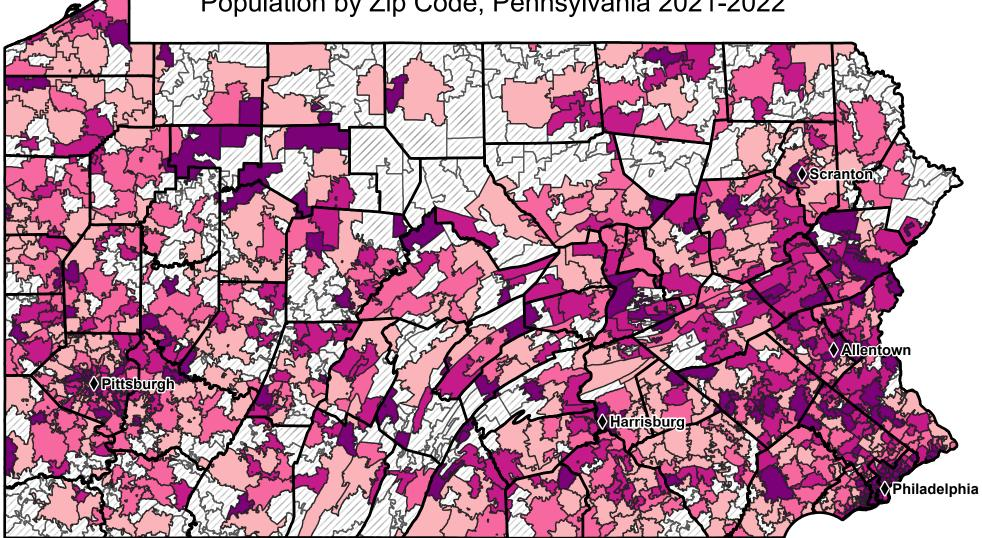
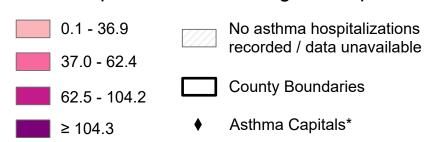


Asthma Hospitalization Discharge Rate per 100,000 Population by Zip Code, Pennsylvania 2021-2022



Asthma Hospitalization Discharge Rate per 100,000

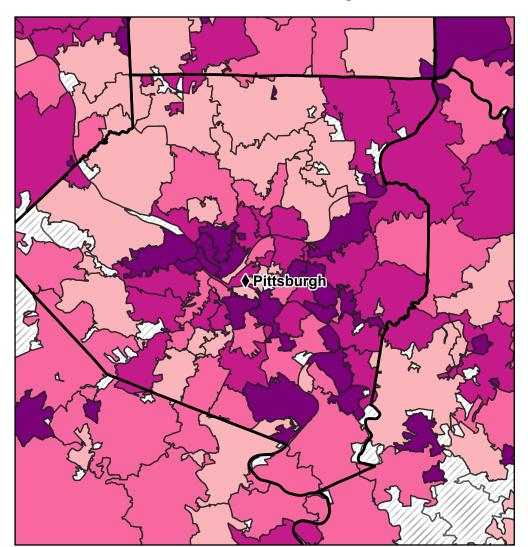


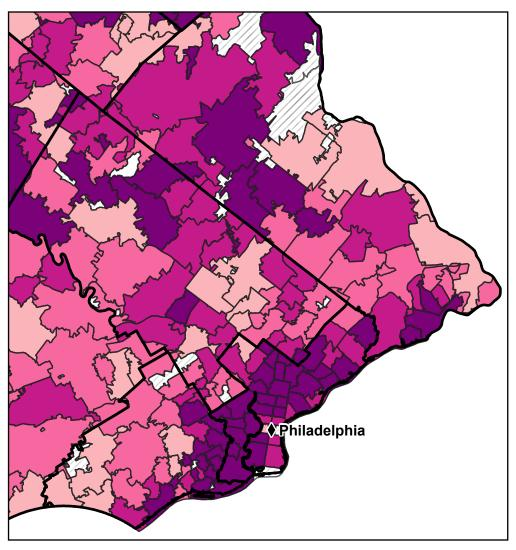
Data Source:

- (1) Pennsylvania Health Care Cost Containment Council. Inpatient Discharge Data 2021-2022. Accessed 12.20.23
- (2) Esri. United States Zip Code Boundaries. https://services.arcgis.com/ P3ePLMYs2RVChkJx/arcgis/rest/services/USA_Boundaries_2022/ FeatureServer. Accessed on 12.20.2023
- * Asthma Capitals Cities designated as the Most Challenging Cities to Live In with Asthma by the Asthma and Allergy Foundation of America. 2023 Asthma Capitals. Retrieved from http://www.asthmacapitals.com

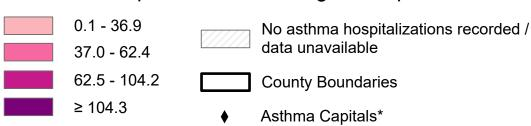


Asthma Hospitalization Discharge Rate per 100,000 Population by Zip Code, Greater Pittsburgh & Greater Philadelphia Regions, Pennsylvania 2021-2022





Asthma Hospitalization Discharge Rate per 100,000



Data Source:

- (1) Pennsylvania Health Care Cost Containment Council. Inpatient Discharge Data 2021-2022. Accessed 12.20.23
- (2) Esri. United States Zip Code Boundaries. https://services.arcgis.com/ P3ePLMYs2RVChkJx/arcgis/rest/services/USA_Boundaries_2022/ FeatureServer. Accessed on 12.20.2023
- * Asthma Capitals Cities designated as the Most Challenging Cities to Live In with Asthma by the Asthma and Allergy Foundation of America. 2023 Asthma Capitals. Retrieved from http://www.asthmacapitals.com